

PRODUCT DATASHEET

Five years warranty - Flood Light HYD-407-150W 6500K



Application

- Stadium
- Park
- Large area workplace
- Packing lots
- Gymnasiums

Benefits

- Flicker free
- Lighting coverage area is wide
- Protection against water & dust, IP65
- Adjustable support, any Angle, flexible adjustment of light direction

Features

- Warranty 5 years
- Highly transparent glass mask
- Easy and quick installation
- Thick aluminum lamp body, corrosion resistance, good heat dissipation, long service life

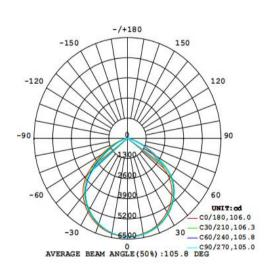



Electrical Data

Nominal wattage (W)	150W
Nominal Voltage (V)	220
Mains Frequency (Hz)	50
Nominal Current (mA)	793
Power Factor λ	0.93
Operating mode	DOB

Photometrical data

Luminous flux ±10% (lm)	15835 lm		
Luminous efficacy	105 lm/w		
Color temperature	6500K		
Light color (designation)	Cold White		
Color rendering index Ra	≥80		
Standard deviation of color matching	≤5 SDCM		
Luminous intensity/cd	6350		
Flickering	Flicker free		
Beam angle	106°		





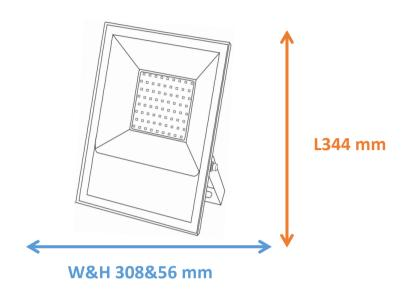
Note: The Curves indicate the illuminated area and the average illumination when the luminaire is at different distance.

IES



Dimensions & Weight

Diameter (mm)	344*308
Height (mm)	56
Product weight (g)	2670



Material & Colors

Product color	Black housing and Green Frame		
Housing color	Black		
Body material	Aluminum		
Cover material	Glass		
Mercury content	0.0 mg		

Application & Mounting

Ambient temperature range	-10-45 °C		
Temperature range at storage	-25-60 °C		
Type of connection	Screwless terminal		
Type of protection	IP65		
Dimmable	No		
Mounting type	Put / Suspension		
Mounting location	Underground / Wall / Ceiling		
Application environment	Indoor / Outdoor		
Cut size (mm)	No		
LED module replaceable	Not replaceable		
With light source	Yes		



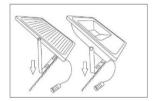
Certificates & Lifespan

Life (h)	50,000	
Certificates	CB CE LVD EMC	
Standards	ISO9001:2015	

Logistical Data

Product code	Dimensions	Pcs/	G.W.	Volume
	(L*W*H)	carton	kg	CBM
HYD-407-150W	38.5*34.5*35 cm	5		0.04649

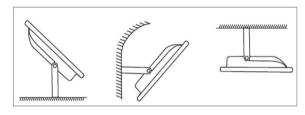
Installation Method



Fix the lamp and the solar panel with stainless steel screws.



Make sure to connect the plug firmly.



Install the LED flood lights in the ground, wall, and ceiling

Disclaimer

Subject to change without notice. Errors and omission excepted. Always make sure to use the most recent release.